
Early Childhood Predictors and Prevention of Adolescent and Young Adult Violent and Aggressive Behavior

Daniel S. Shaw
University of Pittsburgh
<a href="https://www.pitt.edu/~ppcl">www.pitt.edu/~ppcl</a>
www.cpc.pitt.edu

Co-Authors: **Thomas Dishion** Arizona State University Stephanie Sitnick **Drew University** Anne Gill University of Pittsburgh Melvin Wilson University of Virginia



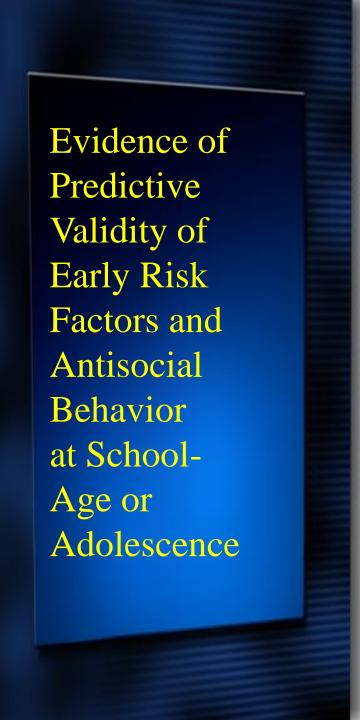


### Special Thanks to:

- Staff and Participants of the Pitt Early Steps Project and Early Steps Multisite Study
- Women, Infants, and Children
   Nutritional Supplement Program
   (WIC)
- National Institute of Mental Health
- National Institute on Drug Abuse



- Review our prior research on early childhood predictors of CP using 20 years of data from the Pitt Mother & Child Project
- Provide overview of the Family Check- Up (FCU) and demonstrate how it has been applied to toddlers in WIC clinics across the US
- Discuss recent forays in using the FCU in other public health settings serving low-income parents with young children




- Child Behavior (ages  $\geq 3$ )
- Child Inhibitory Control & Fearlessness
- Prenatal Exposure to Tobacco & Alcohol
- Parenting/Maltreatment
- Parental Age teen parent
- Maternal Depression
- Parenting Hassles
- Parental Social Support
- Neighborhood Disadvantage

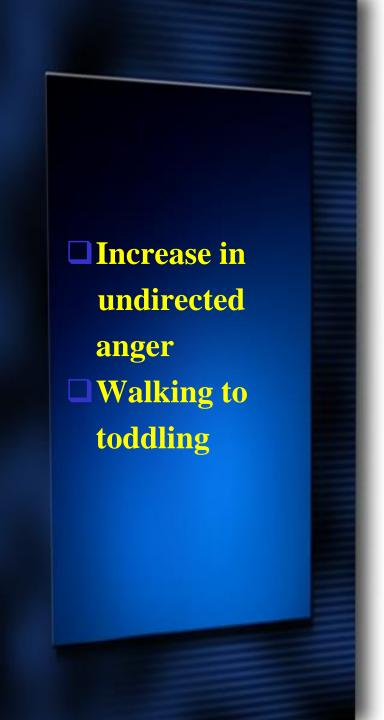
## Parent, Family, and Neighborhood












## Developmental Transformations: 12 to 24 Months

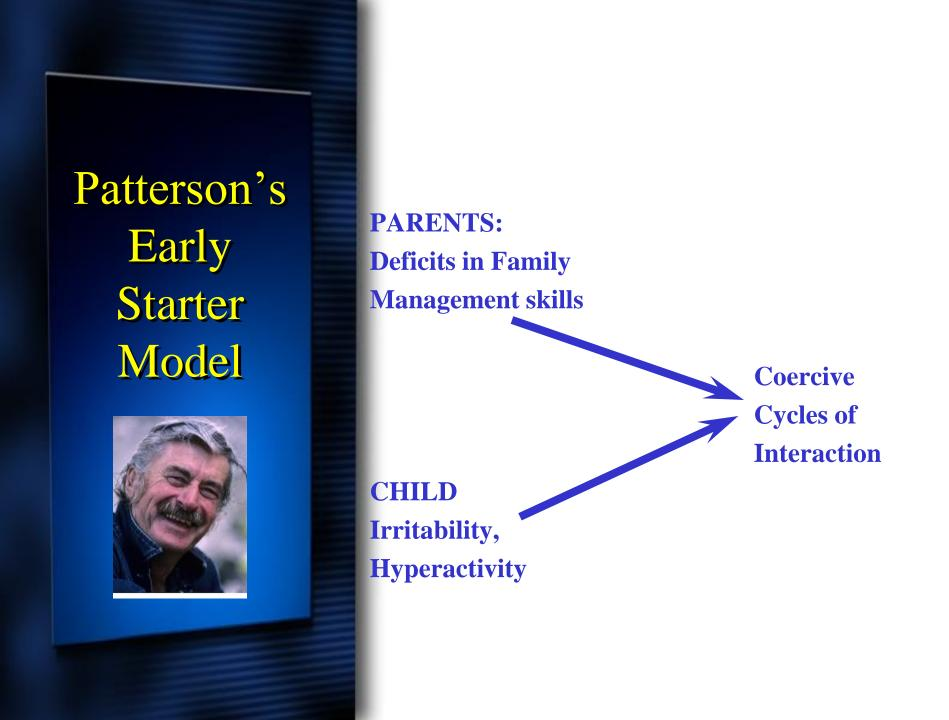


## Attachment Theory: Early Starting Conduct **Problems** (Ainsworth, Sroufe, Greenberg)

- Sensitivity in 1<sup>st</sup> two years promotes child compliance
- Preschool age, parental requests should be honored differentially based on the quality parent-child relationship and stakes for displeasing parents
- Supports parents making investment in child early on







### **Demographics of Pitt Mother & Child Project**

Sex of child 310 boys

Yearly Income \$12,708

Mother's age 28, range 17-43

Maternal education 12.6 years

% Married/

Living Together 62

% White/Afr. Amer. 53/36

Criminality 36%

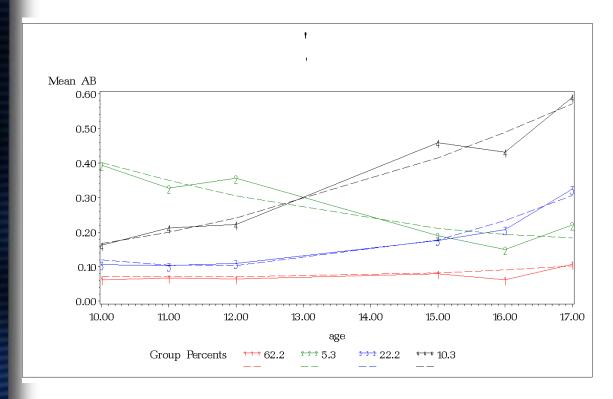
## Pitt Mother & Child Project: Follow-Up Schedule of WIC Participants

-----Teacher and School Data -----



# Trajectory Group Differences on Juvenile Court Petitions

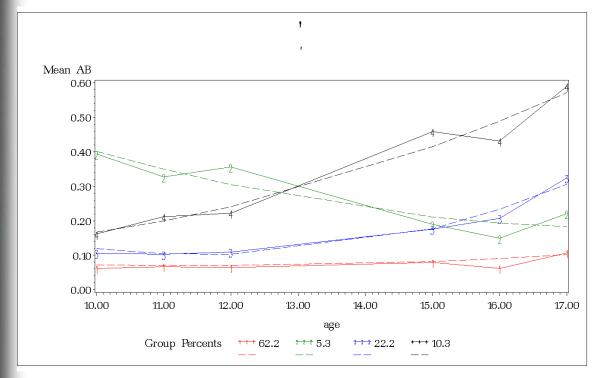
- Low Stable -- 62% of sample: 25%
- High 'Decreasing' -- 5% of sample:
  60%
- Late Increasing --10% of sample: 49%
- High Increasing -- 22% of sample:78%





#### Accounting for predictors in early childhood,

- Factors that discriminated high increasers from low stable: *maternal depression* at ages 1.5-3.5 years
- Factors that discriminated 'high decreasing' group: rejecting parenting and maternal depression



Shaw et al., Development and Psychopathology, 2012

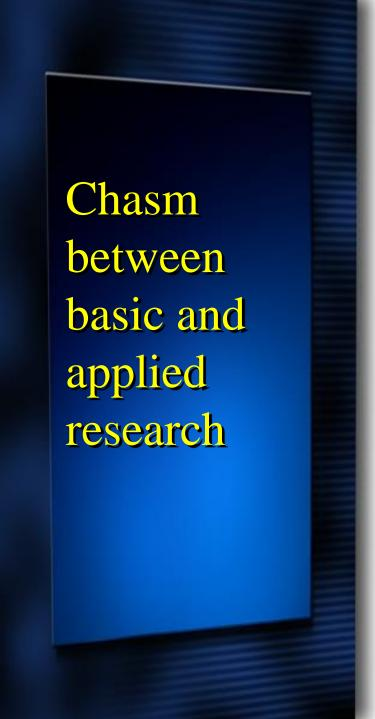
## Early Childhood Predictors of Serious Violent\* Behavior in Adolescence

- Early childhood factors that discriminated:
  - Nonoffenders vs.
     nonviolent offenders
    - Family income
  - Violent offenders vs.
     nonoffenders
    - Family income, oppositional behavior, emotion regulation (ER), minority status
  - Violent vs. nonviolent offenders
    - Rejecting parenting, oppositional behavior, ER Sitnick, Shaw et al., 2017, Child Development

\*homicide, forcible rape, sexual/physical assault, robbery, arson, weapons possession

## Primary Findings from Pitt Mother & Child Project

- Observed parenting quality, maternal depression, and other family stressors before age 3 are best predictors of persistent trajectories of antisocial behavior from ages 2 17.
- Beginning at ages 2-3, child issues with emotion regulation, oppositional and aggressive behavior, also consistent predictors of adolescent and young adult antisocial behavior.
- Adolescent violent behavior best predicted by <u>income</u>, <u>minority status</u>, <u>parenting</u>, and child emotion regulation and <u>conduct problems before age 3</u>.
- Results suggest targeting these behaviors in early childhood that are more malleable than others:
  - parenting, parent-well being and family stress, child emotion regulation and oppositional/aggressive behavior.



- Despite predictive validity of several risk factors...
- Rates of successful clinical referrals in our basic research
- How to bridge gap by identifying and motivating families with at-risk children



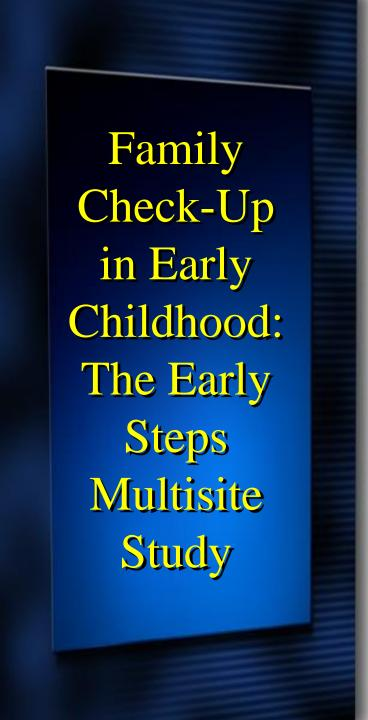
## Capitalizing on Normative Developmental Milestones & the Terrible Twos:

- Increase in undirected anger
- Walking to Toddling




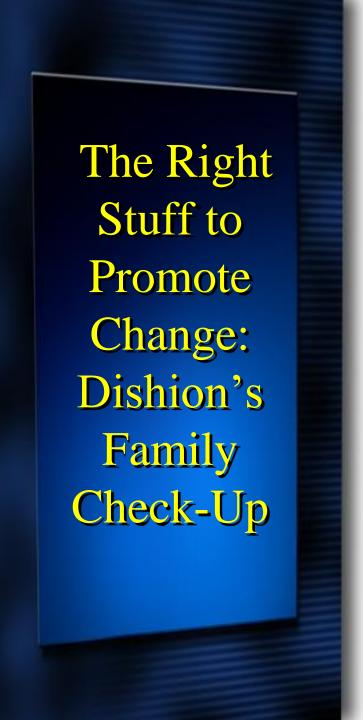






- Intervention tailored to 'answer the call'
- Provide means for engaging families with high-risk profiles during times of developmental transition
- Help fill chasm between knowledge of risk factors and applying this knowledge in community settings






•How many therapists does it take to change a light bulb?

-One, but the light bulb has to want to change

### -OR MAYBE

•How many therapists does it take to change a light bulb?

- One, but you need to motivate the light bulb to change.
- Desire
- Accessibility
- Persistence

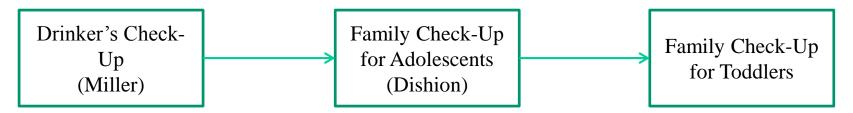


## Motivation and Motivational Interviewing: Getting Help

- Process of investment:
   Motivational interviewing using assessment-driven data to promote change
  - Feedback, client's responsibility,
  - advice from expert, menu of change
  - options, empathy, and self-efficacy
  - via collaborative relationship



## Evolution of the Family Check-Up in Early Childhood



- Family Check-Up (FCU) adapted from Bill Miller's initial work using motivational interviewing with adult alcoholics
  - Equivalent effects with 30 days of inpatient stay with 3 sessions of motivational interviewing
- Dishion & Stormshak adapted for use with families with problem adolescents
  - Dishion & Shaw then adapted FCU for use for toddlers based on comparable developmental transitions facing toddlers & adolescents during 'terrible 2s'

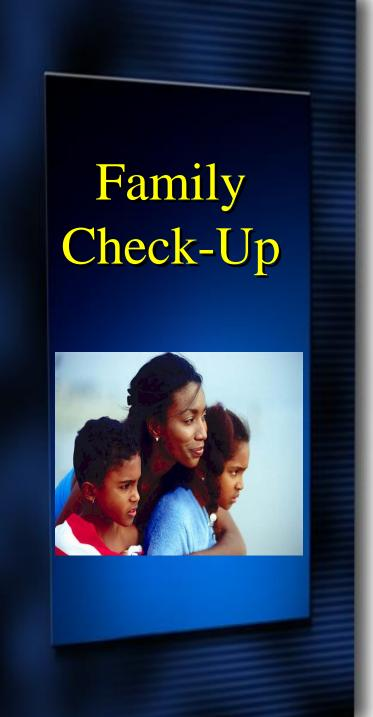


## Six Features of an Ecological Approach to Child and Family Interventions

(From Dishion & Stormshak, 2007)

#### An ecologial approach...

- ✓ is based on an *empirically based model* of child and adolescent problem behavior;
- ✓ is *family-centered*, addressing adult leadership and support in the change process;
- ✓ is *assessment driven*, with decisions regarding intervention needs following careful assessments;
- ✓ targets *social interactions* with parents and peers to make long-lasting change;
- ✓ addresses *client motivation to change* as a core component;
- ✓ utilizes a *health maintenance model* delivered in service settings that involve children and families.



- Initial screening at WIC offices for SES, family, and child risk
- 2.5-hour assessment at age 2 and randomized group assignment
- Initial get-to-know-you visit with parent consultant at home (30-50 minutes)
- Feedback with family at home
  - 92% (56/61) of families randomly assigned to treatment group had get-toknow-you visit and feedback session; 75% in multisite study
- Eliciting goals
- Menu of options
  - Varied in intensity and content with focus on goals that will promote child's well being
- Average number of sessions 2.95 per family (sd = 2.85) in pilot study and 3.7 in multisite study

## Overview of the Family Check-Up

Initial Interview

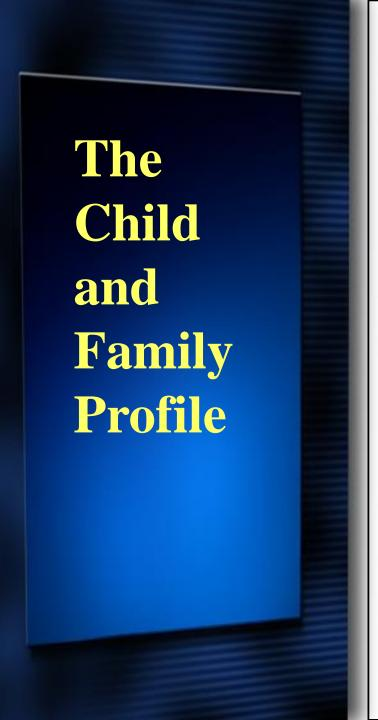
Home Assessment Feedback and Goals

**Motivational Check- in Calls** 

Family Management
Treatment


**Adaptive Coping** 

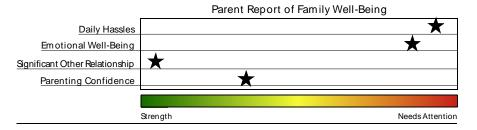
**Community Referrals** 

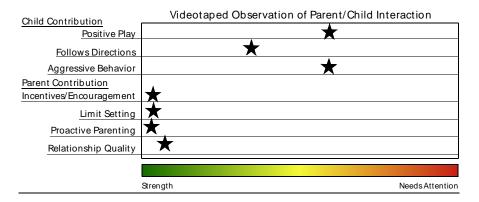



Profile for: \_\_ESE 470 \_\_\_\_\_\_ Child's Age: 2 Date: 11-7-03

#### **Child and Family Profile**









## Setting Goals

#### CHILD AND FAMILY GOALS

#### FAMILIES IN MIND

1			
2.			
3.			
4.			
TYPE OF CONTACT / SERVICE  Visits with parent consultant Phone check-in calls Referral to community resources Resource materials		☐ Weekly ☐ Every other week	
Date of Next Contact:		Parent Consultant Contact Information:	
Sign	ature	Today's date	

8/25/2009

## Timeline of Early Steps Multisite Study

Age 2.0-2.9

Sample = 731 boys and girls

- Recruitment
- Initial assessment
- Family Check Up (FCU) and follow-up Intervention

Age 3.0-3.9

Sample=90%

follow-up

assessment

- FCU &

follow-up

intervention

Ages 4-5

Sample=87-90% Sample=80-81%

follow-up

assessments

- FCU &

follow-up

intervention

Ages 7.5-10.5

follow-up

assessments

- FCU &

follow-up

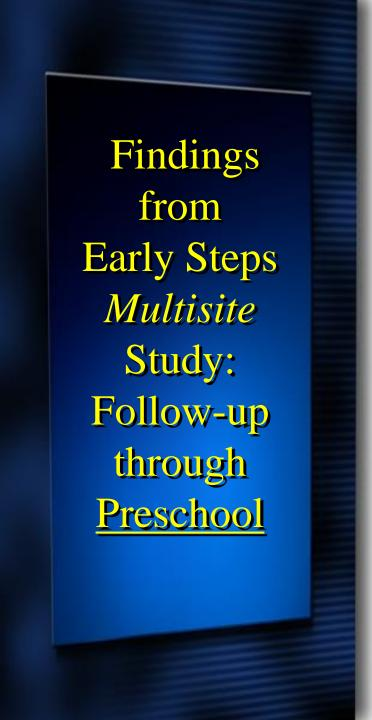
intervention

Ages 14 & 16

Sample = 81%

Follow-up assessments





- Improvements on the following outcomes:
  - \*positive parenting at age 3
  - \*\*maternal depression at age 3
  - \*\*\*Child language and inhibitory control at ages 4 and 5
  - \*\*\*\*Child disruptive, internalizing, and cooccurring problems at ages 3, 4, and 5
  - Adult-child relationship quality at age 4
  - Improvements in marital quality ages 2-4
  - #Parental social support satisfaction ages 2-4
  - ##Findings unrelated to severity of sociodemographic or family risk
  - ### Lower BMI
  - #### Lower parental neglect ages 2-5
- Improvements in child behavior mediated by improvements in parenting and maternal depression from ages 2 to 3
- Improvements similar for boys *and* girls, across site, and culture

\*Dishion, Shaw et al., 2008, Child Development

\*\*Shaw et al., 2009, Development and Psychopathology

\*\*\*Lunkenheimer et al., 2008, Developmental Psychology

\*\*\*\*Connell et al., 2008, Journal of Abnormal Child Psychology

##Gardner et al., 2009, J. of Cons. & Clinical Psychology

#McEachern et al., in press, Journal of Family Psychology

###Smith et al., 2015, Prevention Science

####Dishion, Shaw et al., 2015, Development & Psychopathology

## Intervention findings from Early Steps Multisite Study: Follow-up to Middle Childhood & Adolescence

- According to teachers at school:
  - \*Less oppositional/agg. behavior at ages 7.5-9.5
  - \*\*Less conflict with teachers at age 7.5
  - \*\*\*\* < internalizing symptoms at ages 7.5-10.5, also according to parents & youth
- \*\*\* >academic achievement at ages 5 & 7.5 (WJ)
- #> use of service delivery systems for ages 5-7.5
- ##Faster rate of growth in child inhibitory control from ages 2 to 7.5 (Rothbart scale) & higher levels at age 10.5
- ###Reductions in peer rejection ages 8.5-9.5
- ####Lower trajectories of CP ages 2-14
- These improvements typically mediated by improvement in positive behavior support or child disruptive behavior in early childhood

\*Dishion et al., 2014, *Journal of Abnormal Child Psychology*; Shaw et al., 2016, *Development and Psychopathology* 

\*\*Weaver et al., 2015

\*\*\*Brennan et al., 2013, Journal of Educational Psychology

\*\*\*\*Reuben et al., 2015, Journal of Consulting and Clinical Psychology;

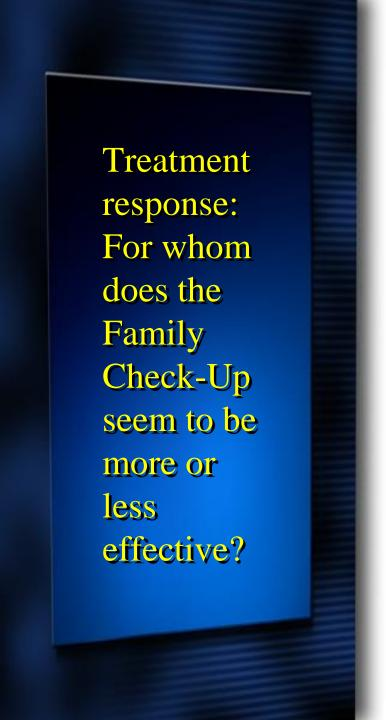
Lemery-Chalfant et al., 2018, under review

#Leijten et al., 2015, Prevention Science

##Chang et al., 2014, Journal of Abnormal Child Psychology

###Chang et al., 2015, Social Development; Hentges et al., 2018, in prep.

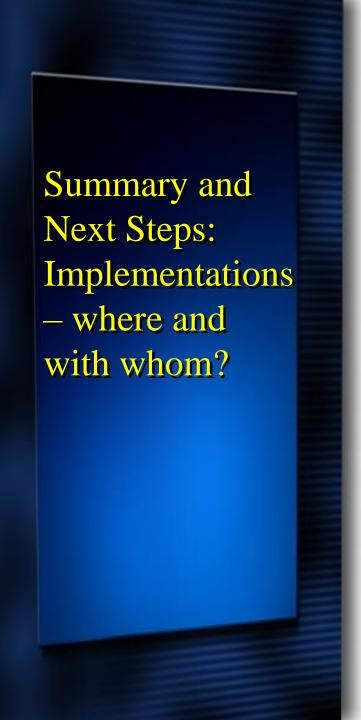
#### Shaw et al., 2018, under review



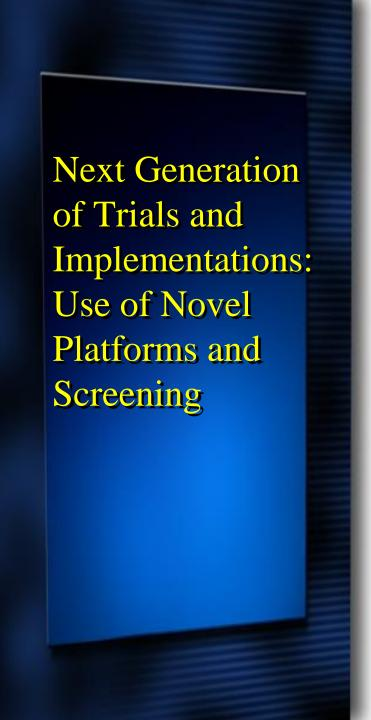
- An issue for basic research is to identify children at risk for early-starting conduct problems
- An independent issue is for whom the Family Check-Up might be more or less effective
- Perhaps a particular constellation of family conditions presents a context that affects response to the intervention

## Differences in Treatment Response to the Family Check-Up on Child Disruptive Behavior from Ages 2 to 5: Latent Class Analysis


Class I: Very high income, low risk	<b>N</b> 181 (24.8%)	Effect Size $d =01$
II: Low income, very high maternal Depression, high single parenthood	105 (14.4%)	<i>d</i> =30
III: Low income, high single parenthood, otherwise low risk	323 (44.2%)	<i>d</i> =08
IV: High child behavior problems, very High # of kids, high neglect, high Maternal depression	29 (4.0%)	d =82
V: high law problems, very high neglect, extremely high mental health treatment	93 (12.7%)	<i>d</i> =63



- The Early Steps Project (ESP)
   represents an effort to develop a
   model-driven preventive
   intervention during a critical
   developmental transition
- The ESP help fill the chasm between basic and applied research by using a vehicle (FCU) to motivate parents to become more interested in their children's early conduct problems and factors associated with their persistence
- These are families who typically do not use community mental health services
- 2 to 12 year follow-up data from the ES Pilot and Multi-Site studies encouraging, but...
- Clear that only a minority of children screened on the basis of risk for early-starting CP responded to FCU and that other contextual factors attenuate effects

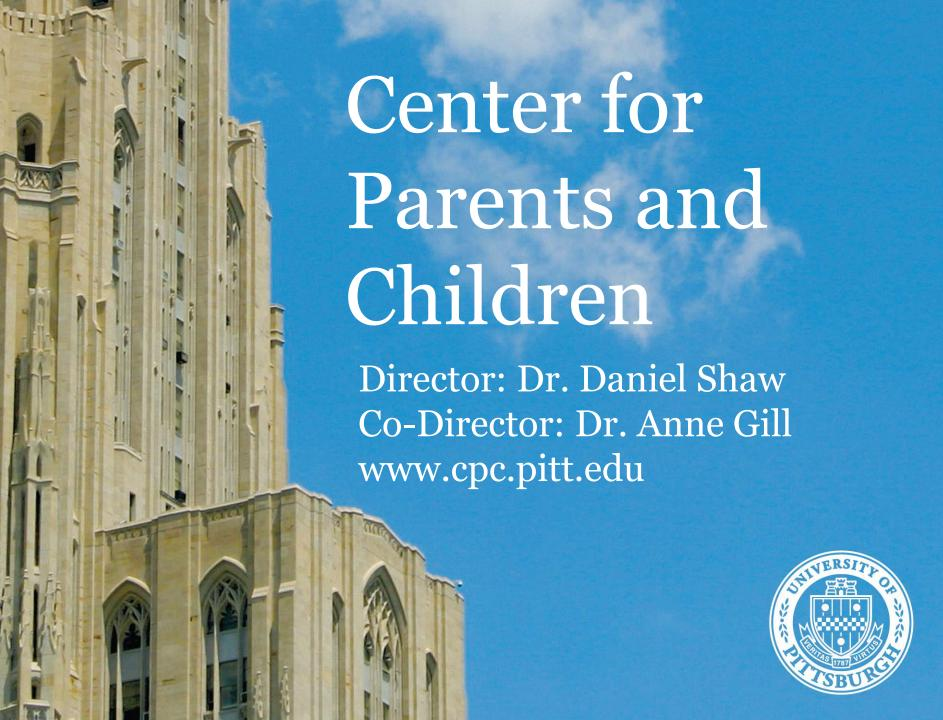


- Work by Pelham et al. suggests that screening for probability of future problem behavior not sufficient
- Also important to screen for responsiveness to FCU
  - Critical to screen for both child risk and family responsivity to FCU
- For some families with "at-risk" young children, FCU might be overkill or insufficient to effect change
  - "Lighter touch" and less expensive universal programs might suffice, including Video Interaction Project, Durham/Family Connects, classroom-based interventions
- Paradoxically, despite its relative brevity, FCU might be more effective for higher-risk families
  - History of maltreatment, mental health services, antisociality, parental depression



- WIC represents example of novel platform for implementing FCU, as MH services not typically delivered
- However, there are other platforms where parents have greater trust and would therefore likely bring enhanced credibility/openness to FCU
- Using FCU at multiple pediatric centers with 10-13 olds in Pittsburgh, with screen for substance use (T. Ridenour)
- Conducting parallel trials at birth hospitals/pediatrics in Pittsburgh and NYU/Bellevue with universal intervention for all low-income parents having child (Video Interaction Project, A. Mendelsohn & P. Morris), and then screens at 6, 18, and 30 months to determine eligibility for also receiving FCU – will hear more about this shortly





## Next Generation Implementation of FCU in Novel Platforms

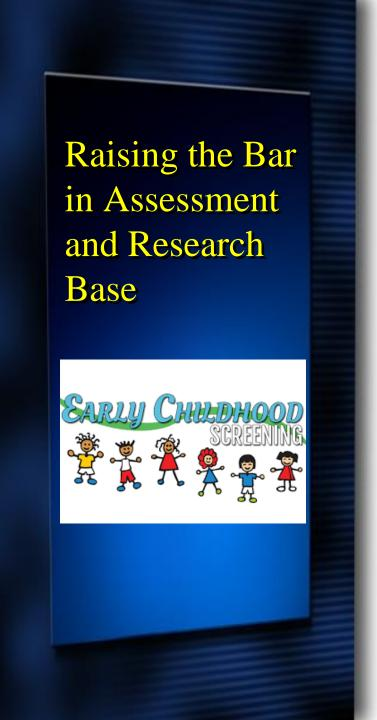




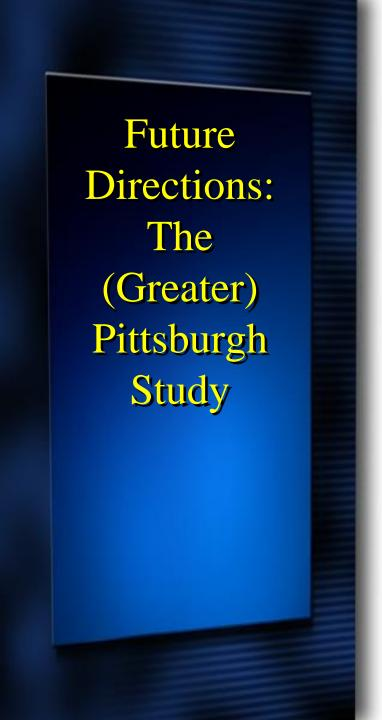
- With advent of Center, can train and supervise existing staff immediately (or down the road) or use Pitt staff
- Have now trained existing staff at Head Start (preschool) Centers in Pittsburgh
- Based on positive intervention effects for those parents with history of child maltreatment, working on utilizing FCU in child welfare settings, WIC, Family Support Centers, and Early Head Start in Pittsburgh
  - Recently funded to implement at 6
     Family Support Centers in Pittsburgh
  - Initiated state-wide initiative at WIC
  - Piloting at Early Head Starts
  - Piloting with opioid exposed infants at pediatric and drug rehab centers, and those receiving Early Intervention





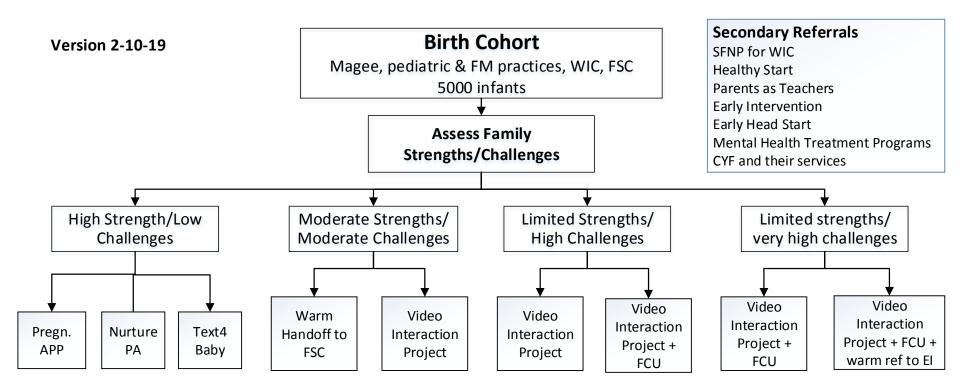


- Innovative part of our recent projects is adoption of screens for all children at 6 month intervals
  - Allows for identification of appropriate interventions and built-in follow-up of intervention effectiveness, as well as tracking of families that qualify for FCU but do not choose to engage
  - Provides us with solid pilot data for local, state, or federal funding and minimal burden on collaborating agencies workload
  - Community agencies looking for both evidence-based intervention methods and screening procedures, particularly now with greater emphasis on accountability
  - Hope to extend service to child welfare
  - Allegheny County DHS also now using analytics to identify parents at risk for maltreatment at child's birth
  - Might provide new way to think about conducting implementation trials by accruing research base within agencies



- We are in the midst of planning a community wide implementation study in the Pittsburgh community involving birth and age 2-3 cohorts of 5,000 and 3,000 children, respectively, in addition to comparable cohorts of 5-6 and 10-12 year olds (2,500 each)
- Based on strengths/challenges ratio, will be offered menu of preventive interventions with hopes of promoting school readiness and high school graduating rates, not to mention socioemotional developments
- After initial and repeated screenings, parents will select 0 or  $\ge 1$  interventions
- Hoping to test efficacy at the population level using families' and funders' trust in Children's Hospital of Pittsburgh

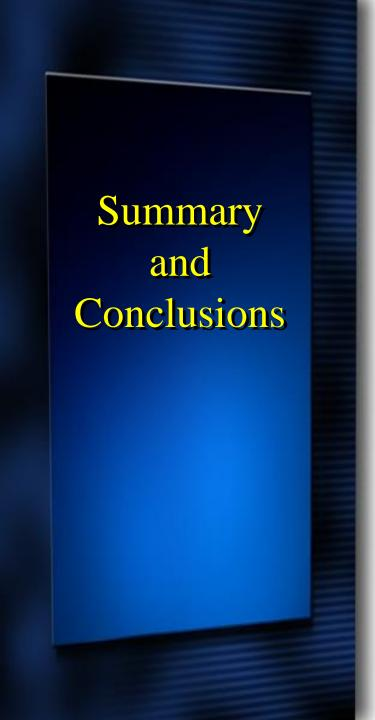




#### Study Design: Birth Cohort

- Recruit 5,000 infants in Allegheny County over 2 years (9/1/19 start)
  - Primarily Magee-Women's Hospital
  - Pediatric and Family Medicine practices
  - WIC, Family Support Centers, Other venues serving young children
- Recruit 60:40 below fed poverty level: above fed poverty level
- Menu of interventions offered following 30-minute screen
- Location of interventions based on family's preference
- Screens repeated every 6 months during 1st 2 years, then annually
- Intervention offerings modified based on results of repeated screens
- Interventions incentivized based on type





- With resources provided by Center for Parents and Children, quite enthused about prospects for raising bar in using truly evidence-based practices in both identifying at-risk children and providing preventive interventions for select families
- Not everyone, in fact, not half of "at-risk" families seem to benefit from the FCU
- Calls for continuing to refine FCU to address issues such as trauma, family chaos, and abject poverty, but also using complementary approaches that vary in intensity compared to the FCU that are tailored to both child's risk status and family's responsivity.
- Lots of possible novel platforms to explore that have not traditionally provided preventive interventions to high-risk young children (and adolescents)



For more information, contact:

**Daniel Shaw at** 

Web: www.pitt.edu/~ppcl & www.cpc.pitt.edu

E-mail: casey@pitt.edu